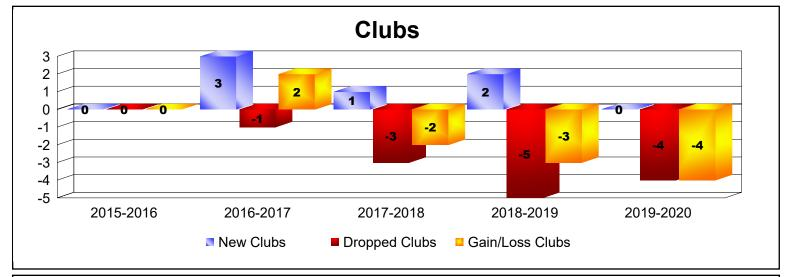
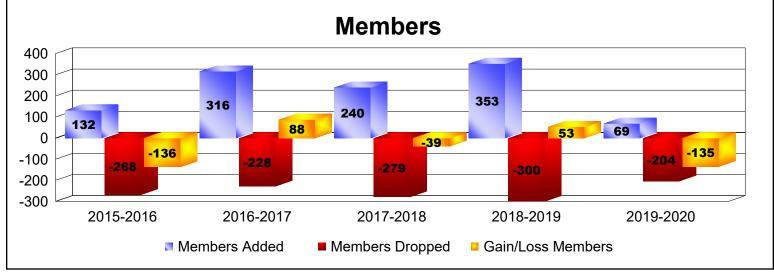
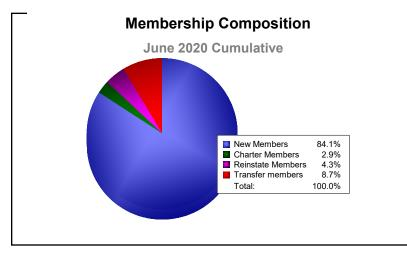
District LC 5

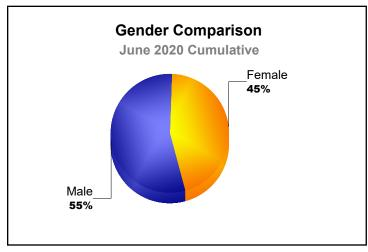
As of June 2020 Cumulative

Year	New Clubs	Dropped Clubs	Gain/ Loss Clubs	New Members	Charter Members	Reinstate Members	Transfer Members	Total Member Added	Total Members Dropped	Gain/ Loss Members
2015-2016	0	0	0	122	3	6	1	132	-268	-136
2016-2017	3	-1	2	222	76	6	12	316	-228	88
2017-2018	1	-3	-2	177	35	11	17	240	-279	-39
2018-2019	2	-5	-3	266	58	12	17	353	-300	53
2019-2020	0	-4	-4	58	2	3	6	69	-204	-135
Average	1	-3	-1	169	35	8	11	222	-256	-34









MBR0065 Page 1 of 1 7/7/2020 3:39:01AM